





Meridian's Aerospace, Defense & Space Practice

Overview

Meridian Capital's Aerospace, Defense & Space team has extensive experience within the sector having completed 25+ transactions in the industry.

The coverage team possesses deep industry relationships with leading acquirers in the space and is up-to-date on the latest sector trends and considerations.

Meridian Capital is pleased to present its Q2 2025 Aerospace, Defense & Space **M&A Market Update.**

Sub-Sector Coverage



















Meet the Team



Team Lead **Brian Murphy CEO & Managing Director** bmuphy@meridianib.com



Team Lead **Aaron Franzheim** Director afranzheim@meridianib.com



Randy Moe Managing Director rmoe@meridianib.com

Our Services

SELL-SIDE ADVISORY

Strategic Sales Minority Sales Subsidiary Divestitures

Mergers Growth Equity Shareholder Liquidity Management Buyouts

RECAPITALIZATION

BUY-SIDE ADVISORY

Targeted Buy-side Execution Exit Strategy Assessment Add-on Acquisitions Vertical and Horizontal **Acquisitions**

STRATEGIC ADVISORY

Exit Planning and **Preparations** Corporate Finance Consulting





Notable Trends from Q2 M&A Activity

AD&S M&A activity remained strong with 138 announced transactions in Q2-2025, outperforming the three-year average of 128 transactions. Strong industry tailwinds continue to attract interest from both strategic and private equity investors with strategics and PE-backed strategics accounting for ~80% of deal activity. Q2 began to see several notable PE platform exits, highlighting the strength of the overall market.



Continued Activity in the MRO / Aftermarket Sector

- 15+ transaction in the sector during Q2 with activity anchored by the acquisitions of two PE-backed MRO services businesses: West Star Aviation was acquired by Greenbriar Equity from The Sterling Group and Air Transport Components was acquired by AE Industrial Partners
- Other notable transactions include Vance Street's continued add-on acquisitions for both Jet Parts Engineering and McFarlane Aviation as well as VSE's acquisition of Turbine Weld Industries



Transformative Strategic Acquisitions of Defense Technologies

- Q2 witnessed several blockbuster transactions in the defense sector as strategics seek to expand capabilities to become comprehensive, multidomain technology providers
- Notable transactions include AeroVironment's acquisition of BlueHalo from Arlington Capital Partners for \$4.1B and Redwire's acquisition Edge Autonomy from AE Industrial Partners for \$925M



Maritime Sector Beginning to Draw Investor Interest

- · Fleet and industrial base modernization initiatives combined with supply chain fragmentation has created attractive investment dynamics
- Investors are particularly interested in companies with content on the Columbia-class and Virginia-class submarine programs as well as unmanned maritime systems
- In April, Esco Technologies acquired the signature management and power business of Ultra Maritime for \$550M, which provides systems for submarines and other naval ships



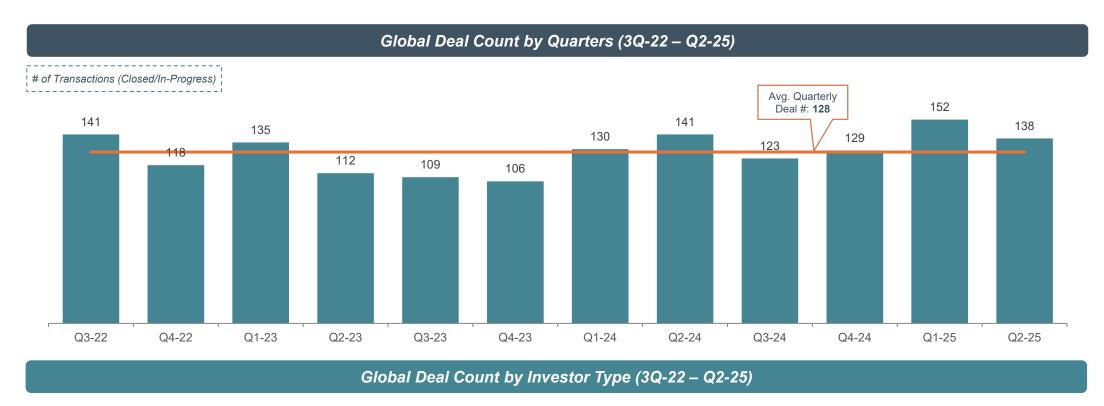
Growth in the Satellite Market Driving Demand for Space-Qualified Components

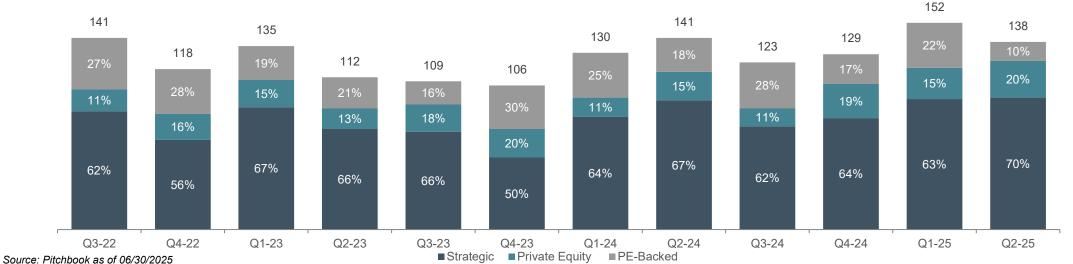
- Growth driven by the Space Development Agency's PWSA program, Space Systems Command's Epoch program, combined with the continued acceleration of commercial satellite production including Amazon's Kuiper and Space-X's Starlink
- Recent acquisitions of Geost by RocketLab for \$325M and Optical Physics by Voyager highlight the demand for optics and sensors, among other high-reliability components

Source: Pitchbook, MergerMarket, Press Releases, Meridian Research



M&A Activity Update







Select M&A Transactions

Date	Target	Acquirer	Target Description
Jun-25	Simmonds Precision Products	TransDigm Group (NYS: TDG)	Designer and manufacturer of sensing and structural monitoring systems for aerospace and defense platforms.
Jun-25	Northstar Aerospace	GE Aerospace (NYS: GE)	Manufacturer of flight-critical gears and transmissions for global aerospace applications.
Jun-25	Mecaer Aviation Group	Simest	Provider of landing gear systems, aircraft interiors, and MRO services for business and military aviation.
Jun-25	Support Air	Broward Aviation Services	Supplier of aircraft materials to Boeing, Airbus, and other commercial OEMs worldwide.
Jun-25	TISA Aerospace	Zen Technologies (BOM: 533339)(Ashok Atluri)	Manufacturer of loitering munitions and UAVs for defense sector clients.
Jun-25	Edgewing	BAE Systems (LON: BA.)	Designer and developer of next-generation combat aircraft based in the United Kingdom.
Jun-25	Setroson	GSE Composystem	Manufacturer of testing equipment for maintaining aeronautical systems.
Jun-25	NE-XT Technologies	Colt CZ Group North America	Manufacturer of precision-machined components for aerospace, defense, and industrial OEMs.
Jun-25	Ultra PCS	Eaton (NYS: ETN)	Manufacturer of onboard gas compressors for global defense customers.
Jun-25	Milworks	Mootor Group	Provider of lifecycle support services for armored military vehicles and defense systems.
Jun-25	Air Transport Components	AE Industrial Partners	Provider of aircraft component repair services for global commercial and military fleets.
Jun-25	Lauak	Wipro Infrastructure Engineering	Manufacturer of structural aerospace assemblies with global sheet metal and welding operations.
Jun-25	Edge Autonomy	Redwire (Jacksonville) (NYS: RDW)	Manufacturer of unmanned aircraft vehicles for defense, naval, and private aerospace clients.
Jun-25	Rotor Lab	Unusual Machines (ASE: UMAC)	Manufacturer of electric motors and propulsion systems for commercial and defense use.
Jun-25	RIM Enterprises	Alliance Air Parts	Supplier of aviation parts and support services for the aerospace industry.
Jun-25	Guide GNSS	Emitech	Provider of testing and certification for global navigation satellite systems and autonomous tech.
Jun-25	Precision Sensors & Instrumentation	Crane	Developer of sensor-based systems for aerospace, nuclear, and process control markets.
Jun-25	Sentry Aerospares	Acorn Capital Management	Distributor of rotatable parts intended for the commercial aircraft market.
Jun-25	Astra Aviation Services	FCG OPS	Provider of aviation and logistics support services for African markets.
Jun-25	AIReps (United States)	Aeromed Group	Distributor of aerospace hardware and certified components for aircraft operators.
Jun-25	Drayton Aerospace	Lion Capital	Manufacturer of aerospace components and assemblies for commercial and defense aircraft.
Jun-25	Spirit Air Cargo Handling Norway	Menzies Aviation	Provider of air cargo ground handling and warehousing services for the aviation logistics sector.

Source: Pitchbook and MergerMarket as of 06/30/2025; Meridian Research



Select M&A Transactions (Cont.)

Date	Target	Acquirer	Target Description
Jun-25	e.sigma Systems	Diehl Stiftung	Provider of simulation and training systems for military, security, and industrial clients.
May-25	Geost	Rocket Lab USA (NAS: RKLB)	Provider of space-based optical payload systems for surveillance and analytics.
May-25	Abelo	Cerberus Capital Management	Provider of aircraft leasing services for regional airline companies.
May-25	Royal Aircraft Services	Mountain Air Cargo	Provider of aircraft maintenance and painting services for general and military aviation clients in the Mid-Atlantic U.S.
May-25	West Star Aviation	Greenbriar Equity Group	Provider of full-service airframe, engine, and avionics maintenance and repair solutions.
May-25	VACCO	RBC Bearings	Supplier of technical mission-critical components for defense and aerospace clients.
May-25	Maxcraft Avionics	Maverick Aviation Group	Provider of avionics installation, upgrade, and repair services for commercial and private aircraft.
May-25	Global Photonics	Gooch & Housego	Developer of optical and mechanical systems for military ground-based applications.
May-25	Basin Aviation	DV Aviation	Provider of aviation charter and maintenance services for clients across West Texas.
May-25	HiLight Tactical	Clover Acquisition	Manufacturer of tactical gear and firearm accessories for defense, law enforcement, and civilian users.
May-25	Metal Technology	Karman Space & Defense (NYS:KRMN)	Manufacturer of specialty alloy components used in strategic missile systems.
May-25	Alfa Meccanica	La Finanziaria Trentina, LMA	Manufacturer of precision mechanical components and assemblies for aerospace and defense platforms.
May-25	Cima	Jet Parts Engineering (Vance Street)	Provider of MRO services focused on fuel and hydraulic system repairs.
May-25	Industrial Solid Propulsion	Karman Space & Defense (NYS:KRMN)	Manufacturer of solid propulsion cartridges and systems intended to support aerospace and defense missions.
May-25	Columbia Manufacturing	Collective Manufacturing (Elmore Companies)	OEM hardware and turbine engine MRO provider for global aerospace and defense clients.
May-25	Capella Space	lonQ (NYS: IONQ)	Developer of synthetic aperture radar imaging systems for defense and disaster relief applications.
May-25	Albers Aerospace	Cyprium Partners	Manufacturer of precision-machined parts and aviation support systems based in Texas.
May-25	Klas	Andurill Industries	Developer of tactical communication power systems for military and industrial field operations.
May-25	IDL Explosives	Apollo Defence Industries	Manufacturer of industrial explosives and bonded materials for mining, defense, and infrastructure sectors.
May-25	Optical Physics	Voyager (NYS: VOYG)	Designer and manufacturer of advanced optical systems intended for aerospace, defense, and scientific applications.
May-25	Turbine Weld Industries	VSE Corporation	Provider of MRO services for complex engines used in business and general aviation platforms.
May-25	BlueHalo (Government)	AeroVironment (NAS: AVAV)	Manufacturer of advanced defense technologies including autonomous systems, laser weapons, and simulation platforms for national security clients.

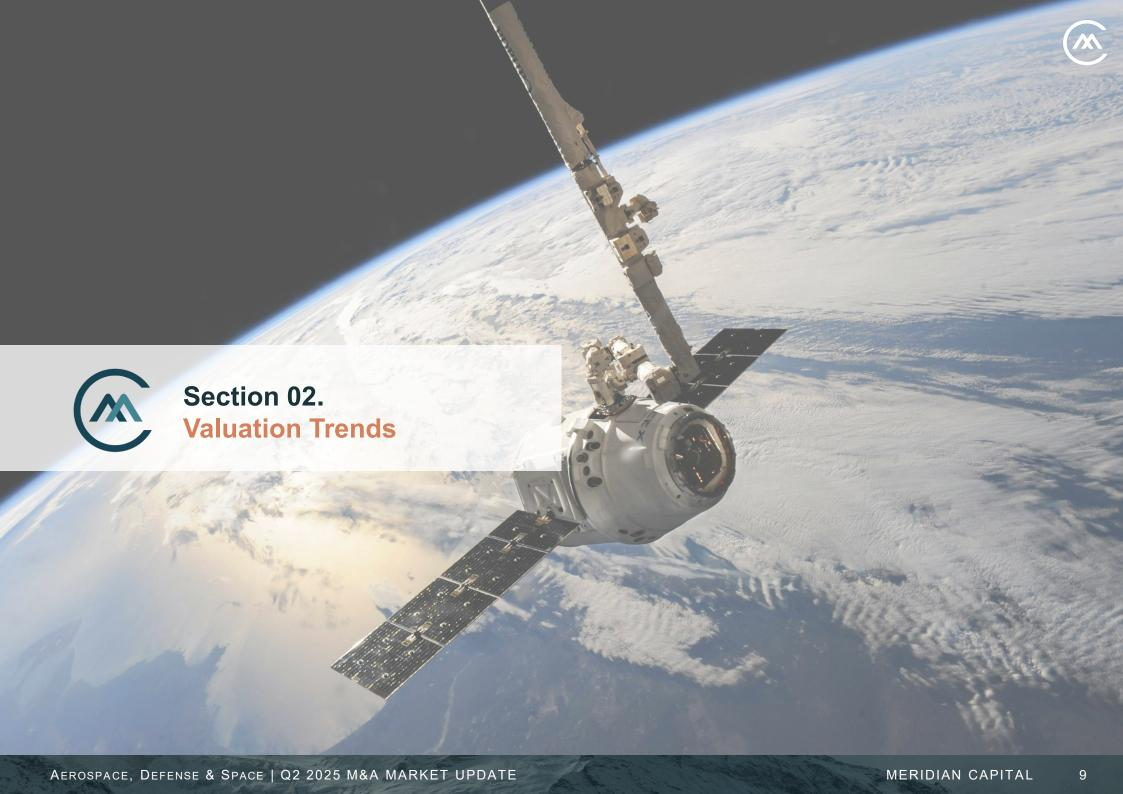
Source: Pitchbook and MergerMarket as of 06/30/2025; Meridian Research



Select M&A Transactions (Cont.)

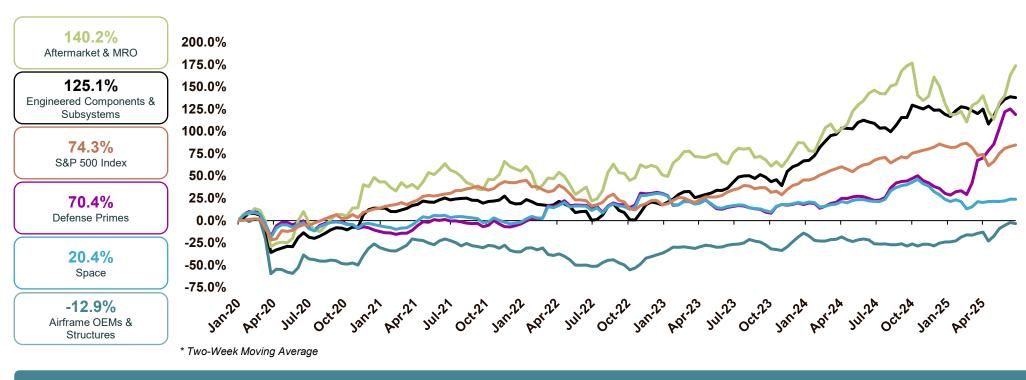
Date	Target	Acquirer	Target Description
May-25	Studelec	Sotrem SEO	Developer of electronics and embedded systems for aerospace, defense, and healthcare applications.
May-25	Trig Avionics	Dynon Avionics	Developer of certified avionics equipment for aircraft operators, compliant with EASA and FAA standards.
Apr-25	Spirit Aerosystems France	Airbus Group (PAR: AIR)	Manufacturer of commercial aerostructures including fuselages, pylons, nacelles, and wing components.
Apr-25	Atomos Space	Katalyst Space Technologies	Developer of orbital transfer vehicles for satellite operators seeking flexible and affordable orbital access.
Apr-25	3P Processing	Littlejohn Capital	Provider of metal finishing and inspection services for aerospace and defense manufacturers.
Apr-25	AerData Group	Thoma Bravo	Developer of aviation software for maintenance recordkeeping and operational planning.
Apr-25	ForeFlight	Thoma Bravo	Developer of digital flight planning software for pilots and aviation departments across all segments.
Apr-25	Rosen Aviation	Mid Continent Controls	Operator of a company specializing in cabin electronics and inflight entertainment systems for commercial aircraft.
Apr-25	Redbird Aero	Skyports Drone Service	Provider of drone-enabled aeromedical and emergency supply delivery solutions for remote and rural areas.
Apr-25	FMI Aerostuctures	Avem Partners, True West Capital Partners	Manufacturer of complex structural components and assemblies for military and commercial aircraft.
Apr-25	sigma wireless	Day Wireless Systems	Provider of integrated communication systems for aviation, maritime, and defense sectors.
Apr-25	Ultra Maritime (Signature Management & Power Business)	ESCO Technologies (NYS: ESE)	Provider of signature & power management solutions for submarines and surface ships.
Apr-25	Space Vector	Fisica, Kanders & Company	Manufacturer of aerospace systems and launch components for defense and space research programs.
Apr-25	Gutmar	Hyperion Fund FCR, Lauria Partners	Manufacturer of high-complexity precision-machined components for aerospace and robotics industries.
Apr-25	Av8 Group	McFarlane Aviation, Vance Street	Provider of MRO services and FAA-certified components for business and military aviation.
Apr-25	Approved Turbo Components	Quality Aircraft Accessories	Manufacturer of turbocharger components and overhaul kits for general aviation aircraft.
Apr-25	Colinear Machine & Design	The PDI Group	Provider of precision-machined components for aerospace and defense applications.
Apr-25	AeroMaritime Mediterranean	Balance Point Capital	Provider of aircraft engine MRO services for civil and military operators, based in Malta.
Apr-25	Leggett & Platt	Tinicum	Manufacturer of specialty tubing and joint components for aerospace industry applications.
Apr-25	Fleet Canada	De Havilland Aircraft of Canada	Manufacturer of aerospace structures and assemblies for military and commercial aircraft platforms.
Apr-25	IOMAX USA	Albers Aerospace, Cyprium Partner	s Provider of aerospace and defense technology systems for intelligence and mission-readiness operations.
Apr-25	Metron Aviation	Stratify Aerospace	Developer of software for optimizing air traffic management for airports, airlines, and government agencies.

Source: Pitchbook and MergerMarket as of 06/30/2025; Meridian Research

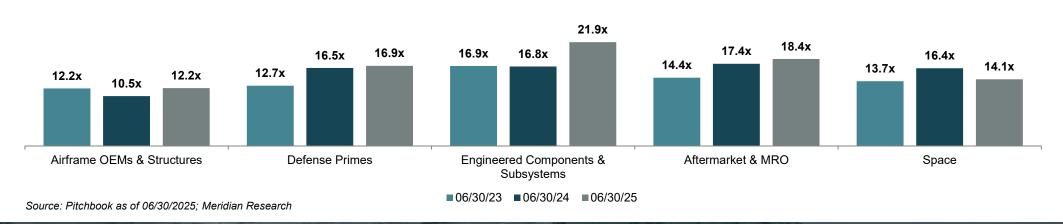


Public Market Valuation Trends





EV / EBITDA Single-Day Trading Snapshot





Public Company Sub-Sector Valuation Metrics

\$US in millions)	Market		LTM		EV/LTM		LTM Margin	52-Week
Company Name	Сар	EV	Rev	EBITDA	Rev	EBITDA	EBITDA	Change
irframe OEMs & Structures								
Airbus SE	\$163,655	\$156,431	\$75,083	\$9,458	2.1x	16.5x	12.6 %	47.1 %
Boeing Co.	\$157,987	\$187,937	\$69,444	(\$6,554)	2.7x	nm	(9.4)%	12.2 %
Safran SA	\$135,382	\$134,329	\$29,991	\$5,862	4.5x	22.9x	19.5 %	49.1 %
Howmet Aerospace Inc.	\$75,136	\$78,138	\$7,548	\$2,106	10.4x	37.1x	27.9 %	140.8 %
Leonardo SpA	\$32,297	\$33,565	\$19,600	\$2,854	1.7x	11.8x	14.6 %	139.2 %
Dassault Aviation SA	\$27,536	\$18,954	\$6,752	\$1,334	2.8x	14.2x	19.8 %	91.6 %
Textron Inc.	\$14,495	\$16,984	\$13,873	\$1,505	1.2x	11.3x	10.8 %	(6.0)%
Ducommun, Inc.	\$1,229	\$1,469	\$790	\$120	1.9x	12.2x	15.2 %	45.1 %
Magellan Aerospace Limited	\$806	\$825	\$695	\$73	1.2x	11.3x	10.5 %	137.4 %
		\$33,565	\$13,873	\$1,505	2.1x	13.2x	14.6%	49.1%
	Median	ψυυ,υυυ	Ψ10,010	Ψ.,•••				
efense Primes	Median Mean	\$69,848	\$24,864	\$1,862	3.2x	17.2x	13.5%	73.0%
efense Primes	Mean	\$69,848	\$24,864	\$1,862	3.2x	17.2x		
RTX Corporation	Mean \$195,076	\$69,848 \$234,693	\$24,864 \$81,739	\$1,862 \$13,089	3.2x 2.9x	17.2x 17.9x	16.0 %	46.7 %
RTX Corporation Lockheed Martin Corporation	\$195,076 \$108,512	\$69,848 \$234,693 \$127,013	\$24,864 \$81,739 \$71,811	\$1,862 \$13,089 \$9,351	2.9x 1.8x	17.2x 17.9x 13.6x	16.0 % 13.0 %	46.7 % (0.7)%
RTX Corporation Lockheed Martin Corporation Northrop Grumman Corporation	\$195,076 \$108,512 \$91,624	\$69,848 \$234,693 \$127,013 \$92,797	\$24,864 \$81,739 \$71,811 \$11,245	\$1,862 \$13,089 \$9,351 \$2,084	2.9x 1.8x 8.3x	17.2x 17.9x 13.6x 44.5x	16.0 % 13.0 % 18.5 %	46.7 % (0.7)% 294.5 %
RTX Corporation Lockheed Martin Corporation Northrop Grumman Corporation General Dynamics Corporation	\$195,076 \$108,512 \$91,624 \$78,280	\$69,848 \$234,693 \$127,013 \$92,797 \$88,545	\$24,864 \$81,739 \$71,811 \$11,245 \$49,208	\$1,862 \$13,089 \$9,351 \$2,084 \$6,184	2.9x 1.8x 8.3x 1.8x	17.2x 17.9x 13.6x 44.5x 14.3x	16.0 % 13.0 % 18.5 % 12.6 %	46.7 % (0.7)% 294.5 % 1.3 %
RTX Corporation Lockheed Martin Corporation Northrop Grumman Corporation General Dynamics Corporation Rheinmetall AG	\$195,076 \$108,512 \$91,624 \$78,280 \$75,848	\$69,848 \$234,693 \$127,013 \$92,797 \$88,545 \$84,551	\$24,864 \$81,739 \$71,811 \$11,245 \$49,208 \$33,620	\$1,862 \$13,089 \$9,351 \$2,084 \$6,184 \$4,990	2.9x 1.8x 8.3x 1.8x 2.5x	17.2x 17.9x 13.6x 44.5x 14.3x 16.9x	16.0 % 13.0 % 18.5 % 12.6 % 14.8 %	46.7 % (0.7)% 294.5 % 1.3 % 60.9 %
RTX Corporation Lockheed Martin Corporation Northrop Grumman Corporation General Dynamics Corporation Rheinmetall AG BAE Systems Plc	\$195,076 \$108,512 \$91,624 \$78,280 \$75,848 \$71,961	\$234,693 \$127,013 \$92,797 \$88,545 \$84,551 \$86,297	\$81,739 \$71,811 \$11,245 \$49,208 \$33,620 \$40,368	\$1,862 \$13,089 \$9,351 \$2,084 \$6,184 \$4,990 \$6,603	2.9x 1.8x 8.3x 1.8x 2.5x 2.1x	17.2x 17.9x 13.6x 44.5x 14.3x 16.9x 13.1x	16.0 % 13.0 % 18.5 % 12.6 % 14.8 % 16.4 %	46.7 % (0.7)% 294.5 % 1.3 % 60.9 % 14.9 %
RTX Corporation Lockheed Martin Corporation Northrop Grumman Corporation General Dynamics Corporation Rheinmetall AG BAE Systems Plc Thales SA	\$195,076 \$108,512 \$91,624 \$78,280 \$75,848 \$71,961 \$60,124	\$234,693 \$127,013 \$92,797 \$88,545 \$84,551 \$86,297 \$63,348	\$81,739 \$71,811 \$11,245 \$49,208 \$33,620 \$40,368 \$22,266	\$1,862 \$13,089 \$9,351 \$2,084 \$6,184 \$4,990 \$6,603 \$3,354	2.9x 1.8x 8.3x 1.8x 2.5x 2.1x 2.8x	17.2x 17.9x 13.6x 44.5x 14.3x 16.9x 13.1x 18.9x	16.0 % 13.0 % 18.5 % 12.6 % 14.8 % 16.4 % 15.1 %	46.7 % (0.7)% 294.5 % 1.3 % 60.9 % 14.9 % 79.4 %
RTX Corporation Lockheed Martin Corporation Northrop Grumman Corporation General Dynamics Corporation Rheinmetall AG BAE Systems Plc Thales SA L3Harris Technologies, Inc.	\$195,076 \$108,512 \$91,624 \$78,280 \$75,848 \$71,961 \$60,124 \$46,893	\$69,848 \$234,693 \$127,013 \$92,797 \$88,545 \$84,551 \$86,297 \$63,348 \$58,627	\$81,739 \$71,811 \$11,245 \$49,208 \$33,620 \$40,368 \$22,266 \$21,246	\$1,862 \$13,089 \$9,351 \$2,084 \$6,184 \$4,990 \$6,603 \$3,354 \$4,230	2.9x 1.8x 8.3x 1.8x 2.5x 2.1x 2.8x 2.8x	17.2x 17.9x 13.6x 44.5x 14.3x 16.9x 13.1x 18.9x 13.9x	16.0 % 13.0 % 18.5 % 12.6 % 14.8 % 16.4 % 15.1 %	46.7 % (0.7)% 294.5 % 1.3 % 60.9 % 14.9 % 79.4 % 13.0 %
RTX Corporation Lockheed Martin Corporation Northrop Grumman Corporation General Dynamics Corporation Rheinmetall AG BAE Systems Plc Thales SA L3Harris Technologies, Inc. Huntington Ingalls Industries, Inc.	\$195,076 \$108,512 \$91,624 \$78,280 \$75,848 \$71,961 \$60,124 \$46,893 \$12,992	\$234,693 \$127,013 \$92,797 \$88,545 \$84,551 \$86,297 \$63,348 \$58,627 \$13,015	\$81,739 \$71,811 \$11,245 \$49,208 \$33,620 \$40,368 \$22,266 \$21,246 \$821	\$1,862 \$13,089 \$9,351 \$2,084 \$6,184 \$4,990 \$6,603 \$3,354 \$4,230 \$146	2.9x 1.8x 8.3x 1.8x 2.5x 2.1x 2.8x 2.8x 15.9x	17.9x 13.6x 44.5x 14.3x 16.9x 13.1x 18.9x 13.9x 88.9x	16.0 % 13.0 % 18.5 % 12.6 % 14.8 % 16.4 % 15.1 % 19.9 % 17.8 %	46.7 % (0.7)% 294.5 % 1.3 % 60.9 % 14.9 % 79.4 % 13.0 % 62.2 %
RTX Corporation Lockheed Martin Corporation Northrop Grumman Corporation General Dynamics Corporation Rheinmetall AG BAE Systems Plc Thales SA L3Harris Technologies, Inc. Huntington Ingalls Industries, Inc. Kratos Defense & Security Solutions, Inc.	\$195,076 \$108,512 \$91,624 \$78,280 \$75,848 \$71,961 \$60,124 \$46,893 \$12,992 \$9,475	\$69,848 \$234,693 \$127,013 \$92,797 \$88,545 \$84,551 \$86,297 \$63,348 \$58,627 \$13,015 \$12,714	\$81,739 \$71,811 \$11,245 \$49,208 \$33,620 \$40,368 \$22,266 \$21,246 \$821 \$11,464	\$1,862 \$13,089 \$9,351 \$2,084 \$6,184 \$4,990 \$6,603 \$3,354 \$4,230 \$146 \$1,089	2.9x 1.8x 8.3x 1.8x 2.5x 2.1x 2.8x 2.8x 15.9x 1.1x	17.2x 17.9x 13.6x 44.5x 14.3x 16.9x 13.1x 18.9x 13.9x 88.9x 11.7x	16.0 % 13.0 % 18.5 % 12.6 % 14.8 % 16.4 % 15.1 % 19.9 % 17.8 % 9.5 %	46.7 % (0.7)% 294.5 % 1.3 % 60.9 % 14.9 % 79.4 % 13.0 % 62.2 % (2.2)%
RTX Corporation Lockheed Martin Corporation Northrop Grumman Corporation General Dynamics Corporation Rheinmetall AG BAE Systems Plc Thales SA L3Harris Technologies, Inc. Huntington Ingalls Industries, Inc.	\$195,076 \$108,512 \$91,624 \$78,280 \$75,848 \$71,961 \$60,124 \$46,893 \$12,992	\$234,693 \$127,013 \$92,797 \$88,545 \$84,551 \$86,297 \$63,348 \$58,627 \$13,015	\$81,739 \$71,811 \$11,245 \$49,208 \$33,620 \$40,368 \$22,266 \$21,246 \$821	\$1,862 \$13,089 \$9,351 \$2,084 \$6,184 \$4,990 \$6,603 \$3,354 \$4,230 \$146	2.9x 1.8x 8.3x 1.8x 2.5x 2.1x 2.8x 2.8x 15.9x	17.9x 13.6x 44.5x 14.3x 16.9x 13.1x 18.9x 13.9x 88.9x	16.0 % 13.0 % 18.5 % 12.6 % 14.8 % 16.4 % 15.1 % 19.9 % 17.8 %	46.7 % (0.7)% 294.5 % 1.3 % 60.9 % 14.9 % 79.4 % 13.0 % 62.2 %



Public Company Sub-Sector Valuation Metrics (Cont.)

(\$US in millions)	Market	_	L7	ГМ	E۱	//LTM	LTM Margin	52-Week
Company Name	Сар	EV	Rev	EBITDA	Rev	EBITDA	EBITDA	Change
ingineered Components & Subsystems								
Honeywell International Inc.	\$149,802	\$173,143	\$39,215	\$9,845	4.4x	17.6x	25.1%	10.4 %
Safran SA	\$139,690	\$148,541	\$25,312	\$5,804	5.9x	25.6x	22.9%	14.3 %
Eaton Corporation PLC	\$135,382	\$134,329	\$29,991	\$5,862	4.5x	22.9x	19.5%	49.1 %
Parker-Hannifin Corporation	\$89,249	\$98,222	\$19,794	\$5,002	5.0x	19.6x	25.3%	39.4 %
TransDigm Group, Inc.	\$85,410	\$108,040	\$8,388	\$4,464	12.9x	24.2x	53.2%	21.4 %
HEICO Corporation	\$39,805	\$42,345	\$4,134	\$1,117	10.2x	37.9x	27.0%	47.6 %
Teledyne Technologies Incorporated	\$24,007	\$26,516	\$5,770	\$1,414	4.6x	18.8x	24.5%	33.8 %
Curtiss-Wright Corp.	\$18,413	\$19,307	\$3,214	\$739	6.0x	26.1x	23.0%	80.3 %
Woodward, Inc.	\$14,583	\$15,151	\$3,359	\$606	4.5x	25.0x	18.1%	43.0 %
Loar Holdings Inc.	\$8,062	\$8,268	\$426	\$156	19.4x	52.9x	36.8%	61.6 %
Moog Inc.	\$5,696	\$6,800	\$3,667	\$487	1.9x	14.0x	13.3%	10.9 %
ESCO Technologies, Inc.	\$4,955	\$5,021	\$1,072	\$224	4.7x	22.4x	20.9%	87.9 %
Triumph Group, Inc.	\$2,001	\$2,711	\$1,262	\$199	2.1x	13.6x	15.8%	65.6 %
Ducommun, Inc.	\$1,229	\$1,469	\$790	\$120	1.9x	12.2x	15.2%	45.1 %
	Median	\$22,912	\$3,901	\$928	4.6x	22.6x	23.0%	44.1%
	Mean	\$56,419	\$10,457	\$2,574	6.3x	23.8x	24.3%	43.6%

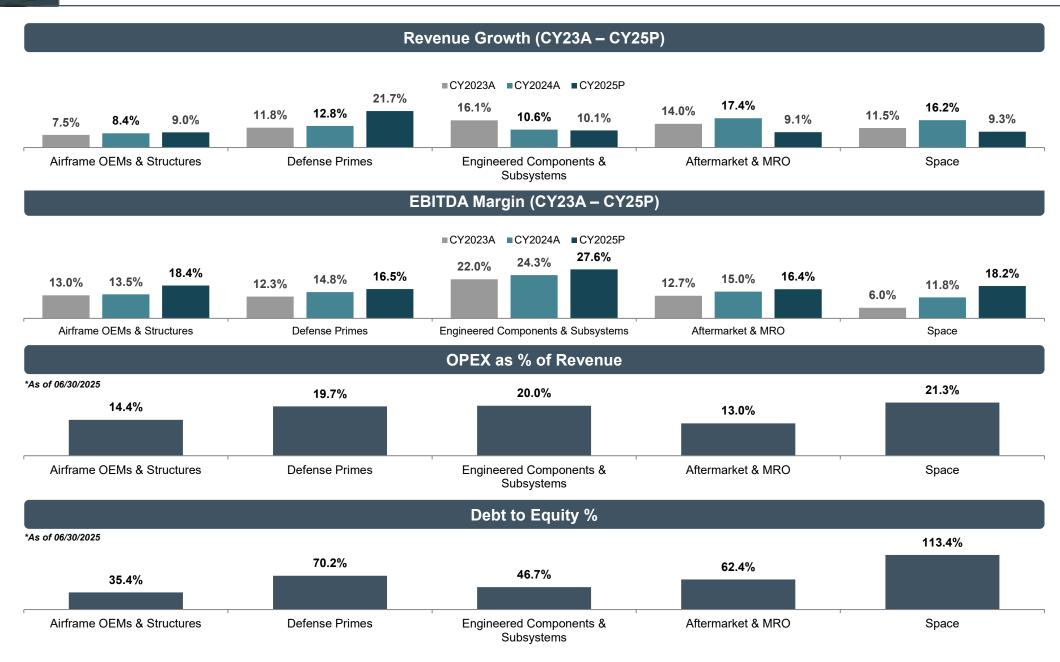


Public Company Sub-Sector Valuation Metrics (Cont.)

(\$US in millions)	Market		LTM		EV/LTM		LTM Margin	52-Week
Company Name	Сар	EV	Rev	EBITDA	Rev	EBITDA	EBITDA	Change
ftermarket & MRO								
HEICO Corporation	\$39,805	\$42,345	\$4,134	\$1,117	10.2x	37.9x	27.0%	47.6 %
Singapore Technologies Engineering Ltd	\$19,059	\$23,231	\$8,437	\$1,263	2.8x	18.4x	15.0%	92.9 %
StandardAero Aviation Holdings, Inc.	\$10,586	\$12,961	\$5,437	\$741	2.4x	17.5x	13.6%	(3.4)%
VSE Corporation	\$2,760	\$2,345	\$930	\$151	2.5x	15.5x	16.3%	44.3 %
AAR Corp.	\$2,707	\$3,206	\$1,095	\$144	2.9x	22.2x	13.2%	53.0 %
SIA Engineering Company Limited.	\$2,484	\$3,489	\$2,683	\$310	1.3x	11.3x	11.5%	(2.4)%
AerSale Corp	\$282	\$446	\$320	\$28	1.4x	16.1x	8.6%	(7.7)%
	Median	\$3,489	\$2,683	\$310	2.5x	17.5x	13.6%	44.3%
	Mean	\$12,575	\$3,291	\$536	3.4x	19.8x	15.0%	32.1%
pace								
PACE Comparation	\$405.076	Ф224 CO2	Ф04. 7 20	¢42.000	2.0%	47.0%	46.0.0/	46.7.0/
RTX Corporation	\$195,076 \$140,803	\$234,693	\$81,739	\$13,089	2.9x	17.9x	16.0 %	46.7 %
RTX Corporation Honeywell International Inc.	\$149,802	\$173,143	\$39,215	\$9,845	4.4x	17.6x	25.1 %	10.4 %
RTX Corporation Honeywell International Inc. Lockheed Martin Corporation	\$149,802 \$108,512	\$173,143 \$127,013	\$39,215 \$71,811	\$9,845 \$9,351	4.4x 1.8x	17.6x 13.6x	25.1 % 13.0 %	10.4 % (0.7)%
RTX Corporation Honeywell International Inc. Lockheed Martin Corporation Northrop Grumman Corporation	\$149,802 \$108,512 \$78,280	\$173,143 \$127,013 \$88,545	\$39,215 \$71,811 \$49,208	\$9,845 \$9,351 \$6,184	4.4x 1.8x 1.8x	17.6x 13.6x 14.3x	25.1 % 13.0 % 12.6 %	10.4 % (0.7)% 1.3 %
RTX Corporation Honeywell International Inc. Lockheed Martin Corporation Northrop Grumman Corporation General Dynamics Corporation	\$149,802 \$108,512 \$78,280 \$71,961	\$173,143 \$127,013 \$88,545 \$86,297	\$39,215 \$71,811 \$49,208 \$40,368	\$9,845 \$9,351 \$6,184 \$6,603	4.4x 1.8x 1.8x 2.1x	17.6x 13.6x 14.3x 13.1x	25.1 % 13.0 % 12.6 % 16.4 %	10.4 % (0.7)% 1.3 % 14.9 %
RTX Corporation Honeywell International Inc. Lockheed Martin Corporation Northrop Grumman Corporation General Dynamics Corporation L3Harris Technologies, Inc.	\$149,802 \$108,512 \$78,280 \$71,961 \$46,893	\$173,143 \$127,013 \$88,545 \$86,297 \$58,627	\$39,215 \$71,811 \$49,208 \$40,368 \$21,246	\$9,845 \$9,351 \$6,184 \$6,603 \$4,230	4.4x 1.8x 1.8x 2.1x 2.8x	17.6x 13.6x 14.3x 13.1x 13.9x	25.1 % 13.0 % 12.6 % 16.4 % 19.9 %	10.4 % (0.7)% 1.3 % 14.9 % 13.0 %
RTX Corporation Honeywell International Inc. Lockheed Martin Corporation Northrop Grumman Corporation General Dynamics Corporation L3Harris Technologies, Inc. Leidos Holdings Inc	\$149,802 \$108,512 \$78,280 \$71,961 \$46,893 \$20,307	\$173,143 \$127,013 \$88,545 \$86,297 \$58,627 \$25,246	\$39,215 \$71,811 \$49,208 \$40,368 \$21,246 \$16,932	\$9,845 \$9,351 \$6,184 \$6,603 \$4,230 \$2,264	4.4x 1.8x 1.8x 2.1x 2.8x 1.5x	17.6x 13.6x 14.3x 13.1x 13.9x 11.2x	25.1 % 13.0 % 12.6 % 16.4 % 19.9 % 13.4 %	10.4 % (0.7)% 1.3 % 14.9 % 13.0 % 8.4 %
RTX Corporation Honeywell International Inc. Lockheed Martin Corporation Northrop Grumman Corporation General Dynamics Corporation L3Harris Technologies, Inc. Leidos Holdings Inc Trimble Inc.	\$149,802 \$108,512 \$78,280 \$71,961 \$46,893 \$20,307 \$18,128	\$173,143 \$127,013 \$88,545 \$86,297 \$58,627 \$25,246 \$19,229	\$39,215 \$71,811 \$49,208 \$40,368 \$21,246 \$16,932 \$3,571	\$9,845 \$9,351 \$6,184 \$6,603 \$4,230 \$2,264 \$962	4.4x 1.8x 1.8x 2.1x 2.8x 1.5x 5.4x	17.6x 13.6x 14.3x 13.1x 13.9x 11.2x 20.0x	25.1 % 13.0 % 12.6 % 16.4 % 19.9 % 13.4 % 26.9 %	10.4 % (0.7)% 1.3 % 14.9 % 13.0 % 8.4 % 36.4 %
RTX Corporation Honeywell International Inc. Lockheed Martin Corporation Northrop Grumman Corporation General Dynamics Corporation L3Harris Technologies, Inc. Leidos Holdings Inc Trimble Inc. Rocket Lab USA, Inc.	\$149,802 \$108,512 \$78,280 \$71,961 \$46,893 \$20,307 \$18,128 \$16,505	\$173,143 \$127,013 \$88,545 \$86,297 \$58,627 \$25,246 \$19,229 \$16,567	\$39,215 \$71,811 \$49,208 \$40,368 \$21,246 \$16,932 \$3,571 \$466	\$9,845 \$9,351 \$6,184 \$6,603 \$4,230 \$2,264 \$962 (\$105)	4.4x 1.8x 1.8x 2.1x 2.8x 1.5x 5.4x 35.5x	17.6x 13.6x 14.3x 13.1x 13.9x 11.2x 20.0x nm	25.1 % 13.0 % 12.6 % 16.4 % 19.9 % 13.4 % 26.9 % (22.6)%	10.4 % (0.7)% 1.3 % 14.9 % 13.0 % 8.4 % 36.4 % 687.9 %
RTX Corporation Honeywell International Inc. Lockheed Martin Corporation Northrop Grumman Corporation General Dynamics Corporation L3Harris Technologies, Inc. Leidos Holdings Inc Trimble Inc.	\$149,802 \$108,512 \$78,280 \$71,961 \$46,893 \$20,307 \$18,128	\$173,143 \$127,013 \$88,545 \$86,297 \$58,627 \$25,246 \$19,229	\$39,215 \$71,811 \$49,208 \$40,368 \$21,246 \$16,932 \$3,571	\$9,845 \$9,351 \$6,184 \$6,603 \$4,230 \$2,264 \$962	4.4x 1.8x 1.8x 2.1x 2.8x 1.5x 5.4x	17.6x 13.6x 14.3x 13.1x 13.9x 11.2x 20.0x	25.1 % 13.0 % 12.6 % 16.4 % 19.9 % 13.4 % 26.9 %	10.4 % (0.7)% 1.3 % 14.9 % 13.0 % 8.4 % 36.4 %



Public Company Sub-Sector Benchmarking



CONTACT INFORMATION

Brian Murphy

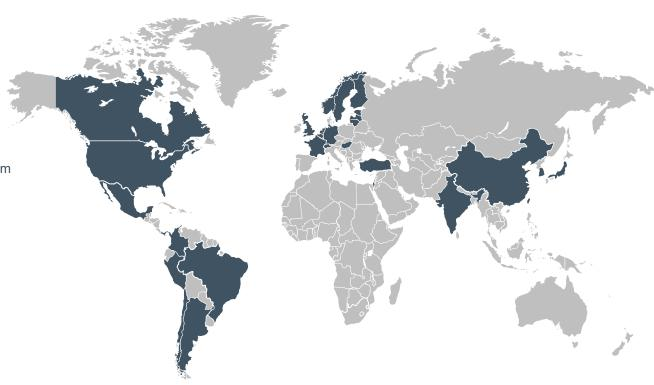
CEO & Managing Director AD&S Lead

Direct: (206) 224-6156 bmurphy@meridianib.com

Randy Moe

Managing Director Direct: (503) 841-3035 rmoe@meridianib.com

Aaron Franzheim Director AD&S Lead Direct: (206) 582-3890 afranzheim@meridianib.com



A proud partner of...



35+

Countries

Offices



Salt Lake City, UT

Portland, OR

San Francisco, CA

Raleigh, NC

@Meridian-IB



https://meridianib.com